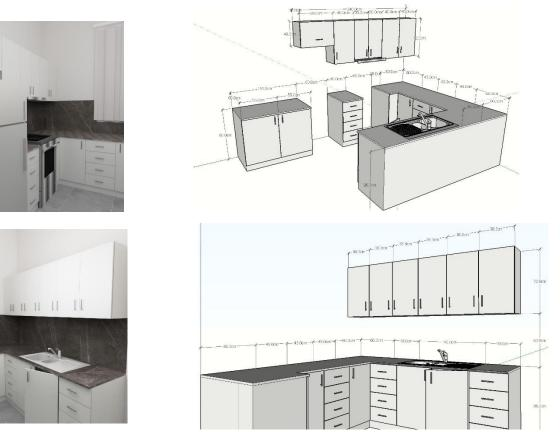
TECHNICAL SPECIFICATIONS FURNITURE OF SOME AREAS IN MULTIFUNXIONAL CENTER IN MALIQ

Kitchen



Dimensions : 3500 + 2490 + 2300 total mm × 600 mm × 2180 mm

Kitchen is composed of:

a) The lower part

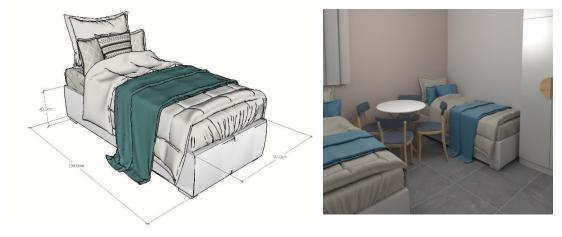
b) The top

Kitchen consists of the lower and upper part, where their specifications are given as following.

Covers and drawers are made of MDF material, which are coloured, where their borders are smoothed. The internal structure of the kitchen is melamine material and shall have the same color with the lidcovers. Union of elements is made with plastic or metal angles and screws. The structure carrying the lower part of the cuisine is based on 100 mm plastic legs and covered in the front. The structure of the upper part will be fixed in the walls. The other element is the kitchen bench with 40 mm thickness will be dark, to approximate the color of the tiles and make a rupture contrasts with the color of the covers. Also the isolation and the capturing of the sink is made with high quality wall mounted equipments, and waterproof plasticine material for the wall.

The color of the drawer and covers will be shiny cream, the other parts will be colored as the covers. Before you start production colors and accessories will be determined by the responsible person designated by the investor.

Bed



Dimensions : 1900 mm \times 900 mm \times 850 mm

Bed consisting of:

a) heads & bottom with fabric

b) sides whit fabric

c) base

Bed is made of melamin material covered with fabric.

This kind of bed is fit for the ambient where is going to be put which shape and dimensions are according to the standarts decided beforehands. Bed specifications are given as follows.

. Union of elements such as bed side, heads and skirts made with soldering tip knitting, covered in fabric for more security and well placed reinforcement metal or plastic angles. The whole bed body is made of wood. The contact of the bed with floor is made with plastic stoppers and upholstered furniture in case of relocation.

The color of of elements is casualy decidesd since its going to be covered in fabric.

Before you start production colors and accessories will be determined by the responsible person designated by investitori. Prodhim, Supply and Installation.

Round desk, dinner

Dimensions: 1000 mm diametri × 750 mm lartesia





The desk is composed by:

- a) Circle top
- b) Metallic skeleton
- c) Metallic foot

The round table is fit for 5 chairs, as a dinning table or different services, which shape and dimensions are according to the standards decided beforehands.

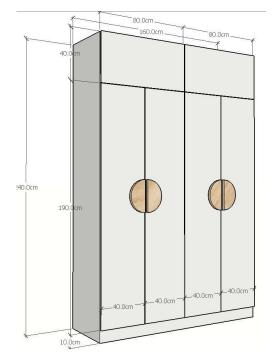
The top will be in laminated MDF with 40 mm width. The skeleton will be in metallic elements 30 mm. The metallic basement has a diameter of 1500 mm. The perimeter of the top will be chamfered.

The connection of elements will be done with invisible accessories. The desk contact with the floor will be done with plastic tapes to avoid damages from humidity and strokes.

The color will be laminate cream. The skeleton will be in grey color. The colors and accessories will be chosen by the client authority person.

They will be in 2 versions where one is for the child and the other for the adult Manufacturing, Supply and Installation.

Dollapet e dhomave te emergjencave



One closet modul is made of :

- a) Upper part Doubble opening 400 mm
- b) Down part Doubble opening 1900 mm

The closet/modul is fit for the ambient where is going to be put ,which shape and dimensions are according to the standarts decided beforehands. Closet specifications are given as follows.

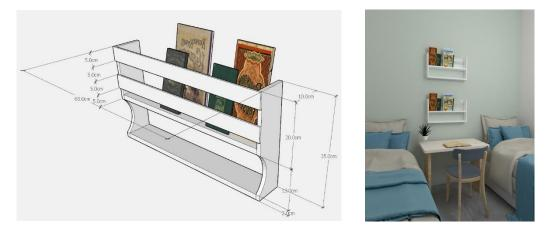
Shelves are made of melamine material, colored in light greeen. The inner structure of it is made of melamin material 18 mm on the lshelf lids and 16 mm on the other parts , also in the same color as the cover, the shelfe lids are white . Union of elements made with soldering tip knitting , for more security and well placed reinforcement metal or plastic angles. The contact of the closet with floor is made with plastic stoppers and upholstered furniture in case of relocation.

Beware- The set is customizet, set to fit wall-to-wall without any space within. Before you start production colors and accessories will be determined by the responsible person designated by investitori. Production, Supply and Installation

Permasat: 1600mm x 500mm- 2400mm lartesi

Decorative shelves

Dimensions :.- 650× 350 ×100 mm



The decorative shelve is made of :

a) An U shaped shelf

The decorative shelve is simple and with 1 shelf. This kind of shelf is fit for the ambient where is going to be put, into the classes and offices and emergency rooms ,which shape and dimensions are according to the standards decided beforehands. Its specifications are given as follows.

The box and shelve are of melamine material, cream color. Union of elements made with soldering tip knitting, for more security and well placed reinforcement metal or plastic angles. The contact of the decorative shelve with te wallis made with plastic stoppers and upholstered furniture in case of relocation.

The color of of the shelves elements is wooden color.

Before you start production colors and accessories will be determined by the responsible person designated by investitor. Producing, Supply and Installation

Round desk

Dimensions: 750 mm diametri × 750 mm lartesia



The desk is composed by:

- a) Circle top
- b) Metallic skeleton
- c) Metallic foot

The round table is fit for 4 chairs, as a dinning table or different services, which shape and dimensions are according to the standards decided beforehands.

The top will be in laminated MDF with 40 mm width. The skeleton will be in metallic elements 30 mm. The metallic basement has a diameter of 1500 mm. The perimeter of the top will be chamfered.

The connection of elements will be done with invisible accessories. The desk contact with the floor will be done with plastic tapes to avoid damages from humidity and strokes.

The color will be laminate cream. The skeleton will be in grey color. The colors and accessories will be chosen by the client authority person. Manufacturing, Supply and Installation.

Chairs



Chairs in 3 types :

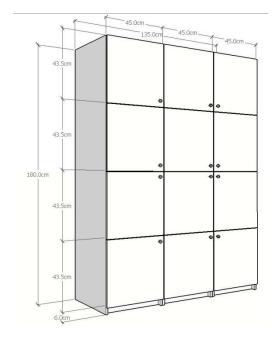
a)	Office chairs	pieces 1
b)	Office chairs	pieces 1
c)	Classroom + Dinning chairs for adults	pieces 30
d)	Classroom + Dinning chairs for kids	pieces 19

Office moving chairs are on wheels and with beige upholstery Office chairs are with light red fabric

Classroom chairs chairs are simple, in wood and colored partly with muted blue color. Dinning chairs are plastic. They will be in 2 versions where one is for the child and the other for the adult.

Before you start production colors and accessories will be determined by the responsible person designated by the investor. Manufacturing, Supply and Installation.

Closet



Dimm : 1350 mm $\times 450$ mm $\times 1800$ mm

Closet is composed of:

a) 1 box

b) 12 covers

Closet is for gymnastic facilities at the physiotherapy room. This closet is a storage which shape and dimensions are according to the standards decided beforehands.

Specifications are as follows :

Covers are made from melamine material. The internal structure of the material is melamine and will have the same color with the covers. Union of elements made with plastic or metal angles and screws. The structure carrying the cupboard is based on plastic corks for not damage the floor and upholstered furniture in case of relocation. Color cap will be white, other parts will be near the color of covers. Before you start production colors and accessories will be determined by the responsible person designated by the investor.

Closet nr.1

Dimm : : Down part.- 2000× 480 ×500 mm Upper part. - 2000× 300 ×1500 mm





The closet is made of :

Down part

- a) 1 box with a top and a bottom and iner storage
- b) 4 shelfe lids

Uper part

a) 1 shelve on top of the closet

The closet is simple and with 4 shelves . This kind of closet is fit for the ambient where is going to be put ,which shape and dimensions are according to the standarts decided beforehands.

Closet specifications are given as follows.

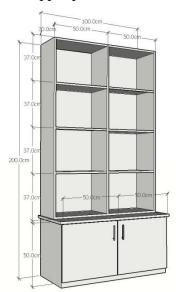
Shelves are made of melamine material, colored in pana. The inner structure of the dressing table is made of melamin material 18 mm on the lshelf lids and 16 mm on the other parts , also in the same color as the cover, the shelfe lids are creamy . Union of elements made with soldering tip knitting , for more security and well placed reinforcement metal or plastic angles. The contact of the closet with floor is made with plastic stoppers and upholstered furniture in case of relocation.

Before you start production colors and accessories will be determined by the responsible person designated by investitori.

Production, Supply and Installation

Closet nr.2

Dim : Down part.- 1000× 480 ×500 mm Upper part. - 1000× 300 ×1500 mm





The closet is made of : Down part

- a) 1 box with a top and a bottom and iner storage
- b) 2 shelfe lids

Uper part

a) 1 shelve on top of the closet

The closet is simple and with 2 shelves . This kind of closet is fit for the ambient where is going to be put ,which shape and dimensions are according to the standarts decided beforehands.

Closet specifications are given as follows.

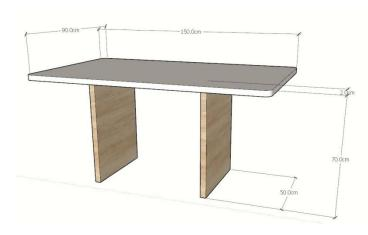
Shelves are made of melamine material, colored in pana. The inner structure of the dressing table is made of melamin material 18 mm on the lshelf lids and 16 mm on the other parts, also in the same color as the cover, the shelfe lids are creamy. Union of elements made with soldering tip knitting, for more security and well placed reinforcement metal or plastic angles. The contact of the closet with floor is made with plastic stoppers and upholstered furniture in case of relocation.

Before you start production colors and accessories will be determined by the responsible person designated by investitori.

Production, Supply and Installation

Table T1

Dimenssions : 1500 mm x 900 mm × 720 mm





The table is composed from:

- a) The top in rectangular shape
- b) The sides with a rectangular perpendicular connection

The top will be in 36 mm width, double melamin white colored. The sides with a rectangular perpendicular connection have a wood color. This table is fit for the function it has in the classrooms, which shape and dimensions are according to the standarts decided beforehands.

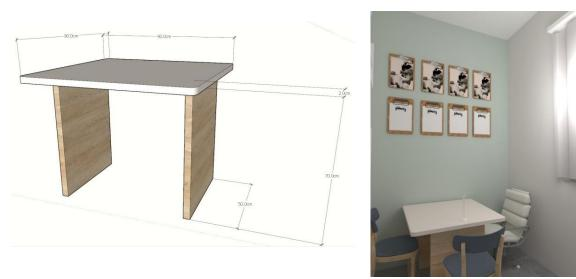
Specifications are as follows. .

The connection of elements will be done with invisible accessories. The table contact with the floor will be done with plastic tapes to avoid damages from humidity and strokes.

The color will be white & wood colored laminate. The colors and accessories will be chosen by the client authority person.

Table T2

Dimenssions :900 mm x 900 mm × 720 mm



The table is composed from:

- a) The top in rectangular shape
- b) The sides with a rectangular perpendicular connection 20 cm

The top will be in 36 mm width, double melamin white colored. The sides with a rectangular perpendicular connection have a wood color. This table is fit for the function it has in the classrooms, which shape and dimensions are according to the standarts decided beforehands.

Specifications are as follows. .

The connection of elements will be done with invisible accessories. The table contact with the floor will be done with plastic tapes to avoid damages from humidity and strokes.

The color will be white & wood colored laminate. The colors and accessories will be chosen by the client authority person.

Table T3

Dimenssions : 900 mm x 500 mm \times 720 mm





The table is composed from:

- a) The top in rectangular shape
- b) The sides with a rectangular perpendicular connection 20 cm

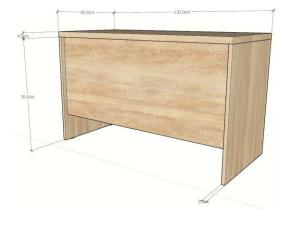
The top will be in 36 mm width, double melamin white colored..The sides with a rectangular perpendicular connection have a wood color. This table is fit for the function it has in the bedroom, which shape and dimensions are according to the standarts decided beforehands.

Specifications are as follows. .

The connection of elements will be done with invisible accessories. The table contact with the floor will be done with plastic tapes to avoid damages from humidity and strokes.

The color will be white & wood colored laminate. The colors and accessories will be chosen by the client authority person.

Oficce Table





The desk is composed from:

- a) The top in rectangular shape
- b) The sides with a rectangular perpendicular connection

The top will be in 36 mm width, double melamin wood colored. The front of the top will be chamfered. The sides with a rectangular perpendicular connection have the same color.

The connection of elements will be done with invisible accessories. The desk contact with the floor will be done with plastic tapes to avoid damages from humidity and strokes.

The color will be wood colored laminate. The colors and accessories will be chosen by the client authority person.

Manufacturing, Supply and Installation.

Permasat :1300 mm x 600 mm × 750 mm