### New Atlas Login: Step-by-Step Guidance

Revised by Daniel TSHIN

#### Abstract: The following step-by-step guide outlines the Atlas registration process.

On 04 October 2020, the Atlas login page was modernized to improve the overall user experience while allowing modern security functionality in the future.

To enable this, you will be prompted to register in Atlas through the new login page using your existing login (UserID)/password credentials to sign-in to Atlas. This is a one-off exercise.

**NOTE**: To go Atlas portal by TYPING (not pasting) the URL: https://finance.partneragencies.org in your browser. Do not use your saved bookmarks or suggestions of the browser to go to the page.

### Before you go to Atlas

- Clear your browser cache (see the KB article on How to clear your cache)
- **TYPE** the full URL https://finance.partneragencies.org do not use the suggestions from your browser
- Enter your UserID and Password again Do not use your pre-saved UserID and Password

### Step 1

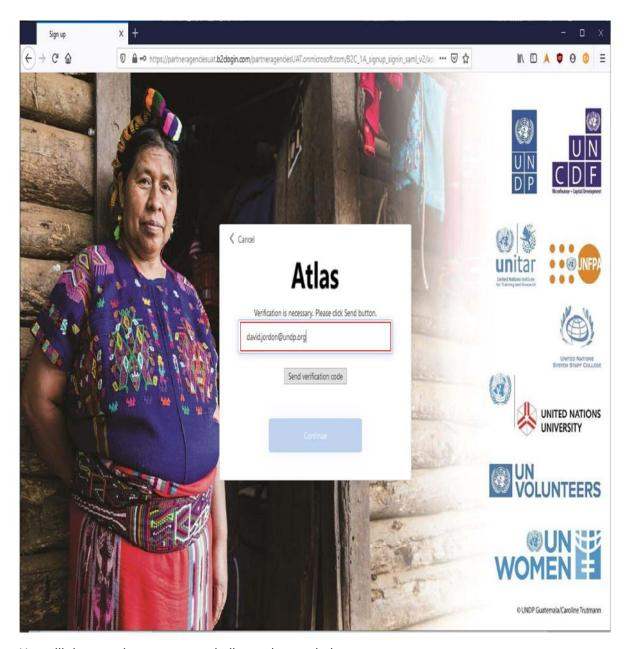
The Atlas login page will be changed to look similar to the below image. Please use your existing UserID and Password to sign-in to Atlas.



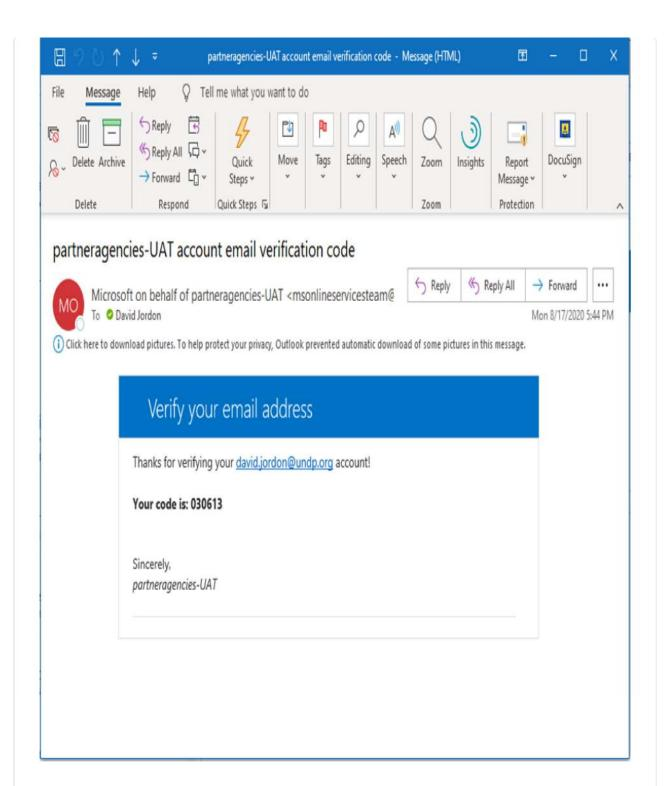


## Step 2

Follow the prompts on the screen to register on the new authentication system. Enter your corporate email address and then click the **Send Verification Code** button.

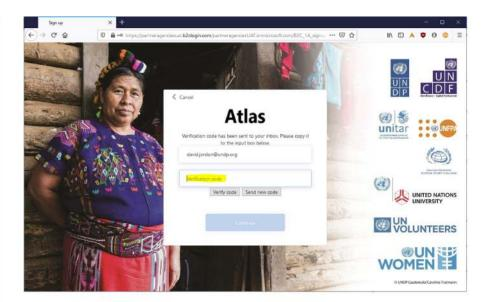


You will then receive a message similar to the one below:



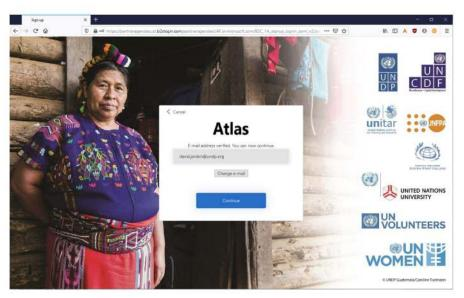
## Step 3

Enter the code from the email message to the **Verification Code** box. Then click the **Verify Code** button.



# Step 4

#### Click Continue

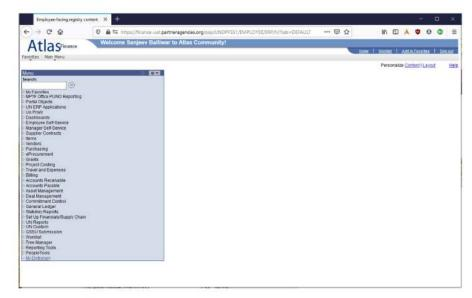


## Step 5

Enter a NEW password and select Continue



#### Proceed to use Atlas as normal



Copy Permalink

Helpful?

Yes

No

Rate this article  $\bigstar \bigstar \bigstar \bigstar$ 

77% found this useful

Favourite?

Yes

No

Most Useful

How to Add Comments to an IT Incident

Eleftheria GKRITSI • 701119 Views • 5mo ago •  $\bigstar \bigstar \bigstar \bigstar$ 

Accessing the Performance Management and Development (PMD) Portal

Daniel TSHIN • 31 Views • 3mo ago •  $\bigstar \bigstar \bigstar \bigstar$ 

Request Access for Managed ICT Services and ITSM Approver Rights

Zoey Allen-Knobler • 61 Views • 25d ago •  $\bigstar \bigstar \bigstar \bigstar$ 

Service/employment certification

GSSU HR • 41 Views • 10mo ago • ★★★★

Cannot login into UNall

Laura De Nuzzo • 20 Views • 11mo ago • ★ ★ ★ ★